



Circularity First Customer

Date Range: 2023-Q1 to 2023-Q4

Who are Circularity First

The way IT is managed and used has impacts. Circularity First uses a circular mindset to take a more sustainable approach to IT.

We design, build, and manage infrastructures that perform in demanding environments, whilst offering solutions that provide the greatest return of investment.

With your carbon emissions, net zero, resource use and e-waste targets in mind, we help balance the needs of your business with the needs of humanity.

99%

Sustainable products delivered

Of the networking products we sell, 99% of are sourced from remanufactured, reused and redeployed authorised programmes. **25%**

of energy returned to UK grid

Our UK facility is powered by renewable energy and is carbon neutral. 25% of the energy generated by our solar panels is surplus to requirements so it's supplied to the grid. 845

Tonnes of eWaste prevented

From 2016 to March 2022, we prevented 845 tonnes of technology equipment from becoming eWaste.

Proudly, we're on track to prevent more than 1,000 tonnes of IT equipment from becoming eWaste before the end of 2023.

43%

of leaders know their organisation's IT carbon footprint.

We'll help you reduce the carbon impact of your IT today.

Carbon Curious?

Book a sustainable IT discovery session with your account manager today.



Anthony.Levy@circularity-first.com Soren.Sorensen@circularity-first.com



Your Data part 1

visit us circularity-first.com Call us +44 (0)20 3988 8355 +1 (916) 246-6082 +45 89 87 62 44

Date Range: 2023-Q1 to 2023-Q4

Circularity First

Carbon report

All data is Indicative and based on our ground-breaking research 'The Tear Down'

Your Hardware

Quantities of remanufactured & new

Remanufactured

401

+ 472

+

Total Quantities

Your Carbon

Total tCO2e Cradleto-Gate Remanufactured

73.60

New

= Total Carbon 84.73

873

=

Your Savings

tCO2e saved on remanufactured vs new

Remanufactured 11.13

V

29.18 **=**

Carbon Saved 18.05

eWaste Avoided

Total eWaste avoided from remanufactured purchases of hardware

eWaste Avoided 910 Kg



Your Data part 2

Carbon Numbers

Remanufactured and New

Total: 84.73 tCO2e (11.13 *rf / 73.60 *new) from 873 (401 *rf / 472 *new) products

Our carbon tool has measured the greenhouse gas (GHG) emissions associated with your new and remanufactured products. Data below shows your total carbon, which includes raw materials, assembly and transport for cradle-to-grave.

tCO2e

Your purchases

visit us circularity-first.com Call us +44 (0)20 3988 8355 +1 (916) 246-6082 +45 89 87 62 44

Date Range: 2023-Q1 to 2023-Q4

Factors

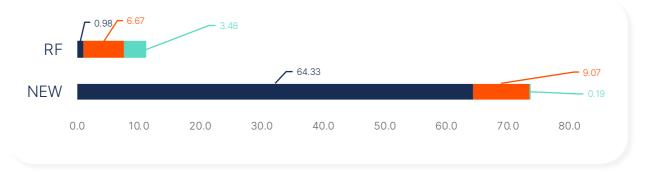
Emissions factor projection: Linear reduction

projection

Geography: European Average

Life Cycle lengths: 5 Number of cycles: 1

End of life treatment: Recycling







Your Data part 3

visit us circularity-first.com Call us +44 (0)20 3988 8355 +1 (916) 246-6082 +45 89 87 62 44

Date Range: 2023-Q1 to 2023-Q4

Savings

Carbon Savings

Remanufactured vs New

Total saving: 18.05 tCO2e

Our tool compares the carbon involved from the extraction of raw materials, the assembly of the product and the transport (including the shipping of components), between remanufactured and new of identical products.

The data below represents your remanufactured purchases and compares

tCO2e

Compared (RF vs NEW)

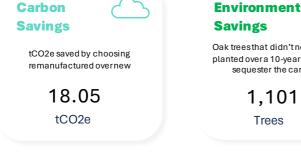
Carbon saved

Raw material saving: 24.82 tCO2e

Assembly saving: -3.37 tCO2e

Transport saving: -3.41 tCO2e





Savings Oak treesthat didn't need to be planted over a 10-year period to sequester the carbon 1,101 Trees

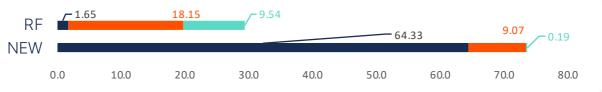
Equivalent Kilometres

The equivalent kilometres in an average petrol car

> 103,524 Kilometres



The data below represents your new purchases and compares them to remanufactured.





Your Data part 4

eWaste Avoided

Remanufactured

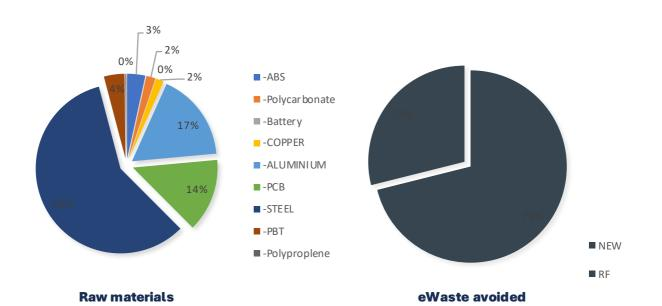


Total: 910 Kg

Our carbon tool has measured the weight of the raw materials for each remanufactured product, to produce the total weight of eWaste avoided from your sustainable purchases, by diverting products from landfill.



Date Range: 2023-Q1 to 2023-Q4



Why this data is useful

This gives you insight into the following areas so you can make a more informed choice around the use of sustainable IT in your business

Avoided emissions

Quantifying the positive impact of using remanufactured technology or extending the life of technology is possible as a result of our work.

Sustainability Goals

Aligns your department with your organisation's sustainability goals, allowing you to share your positive impact.

Change your behaviour

Sharing this data leads to more conscious consumption,

Sustainability Goals

The data supports you to build a business case for a more sustainable approach to how IT is sourced and used in your organisation.

Change your behaviour

Starts to quantify the material impacts on the earth's resources and supply chains of always defaulting to new.

Proof

It's tangible evidence of the positive impacts your sourcing decisions have.

Circularity First

Carbon Reporting Tool

Our carbon tool, which is grounded in **more than 2 years of research** was born out of our desire to know exactly what goes into new IT hardware. At present there is a gap in knowledge as vendors do not provide this level of insight.

We took it upon ourselves to breakdown hardware into its individual components and pieces. With this we're able to build up a holistic picture of the GHG emissions that go into producing new IT hardware, giving you a comparison against reused.

Breaking down and building up

Armed with screw drivers, drills and hammers, we stripped hardware back to its individual components. We then traced these components back from assembly to manufacture and then raw material extraction.

Using this method we could see that a piece of hardware assembled in Texas, was built from components produced on the East Coast of China using minerals extracted across Mainland China. We then totalled the carbon emissions involved in the extraction, transportation, processing and production of the hardware in its entirety.

Data in Action

Our carbon tool allows users to amend assumptions on how often the product is replaced or remanufactured, the energy efficiency between different generations, the country the technology is used in and the end-of-life treatment.

This data can be used to align technology choices to decarbonisation (NetZero), circular economy and waste reduction goals.

Not only that, second life technology is often more cost effective and easier to integrate into existing networks.

contact@circularity-first.com

Circularity First Limited

Lexicon House Third Avenue Poynton Cheshire SK12 1YI

+44 (0)20 3988 8355

Circularity First

1010 Winding Creek Road STE 180 Roseville CA 95678

+1 (916) 246-6082

Circularity First ApS

Atletikvej 11C 9230 Svenstrup J Denmark

+45 89 87 62 44